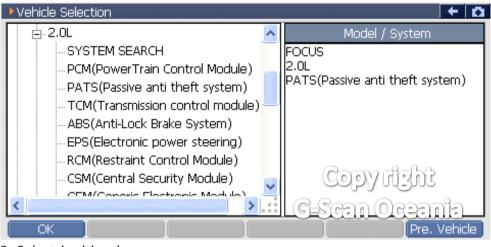
1. Select PATS



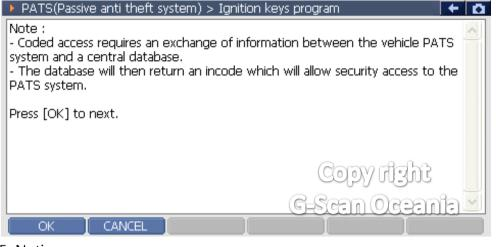
2. Select ignition keys program

Diagnosis Menu > PATS(Passive anti theft system)	tem)	+	O
 Ignition keys erase 		Þ	
🥃 🦳 😑 Ignition keys program		•	
•	Copy right		
•	G-Scan Ocean	la	

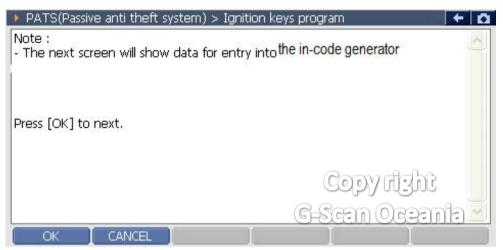
3. Notice

PATS(Passive anti theft system) > Ignition keys program	+ 0	
Note : - This procedure will add keys to the PATS system memory. - Keys aleady known to the PATS system will not be erased. - A failure of fuse F46 located in the GEM prevents keys being programmed. - Check fuse F68 on vehicles fitted with the later type of GEM.		
Press [OK] to next.		
Copy right		
G-Scan Ocean	10	

4. Notice



5. Notice



6. The outcode is displayed.

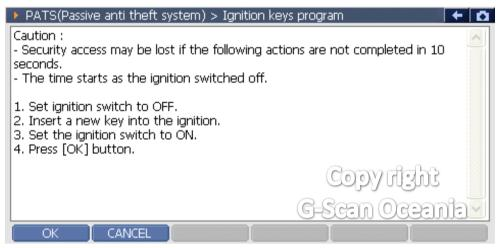


** To proceed you will need to know the 'incode'. This code is obtained from a FORD dealer.

7. Input the incode

PATS(Passive anti theft system) > Ignition keys program	KEYBO			۵
Incode :	0	1	2	^
4576	3	4	5	
	6	7	8	
	9	A	В	
G-8	can	Des		*
	F	<-	Enter	

8. Follow the procedure displayed.



** It is only possible to program one key at a time. Re enter the function to program another key.